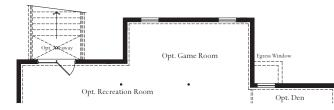
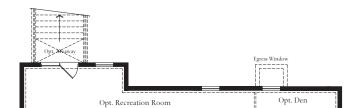


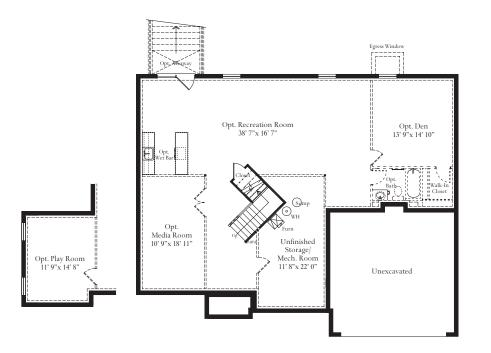
Partial lower level with opt. sunroom



Partial lower level with opt. extended great room and opt. sunroom



Partial lower level with opt. extended great room



Lower Level

ATLANTIC BUILDERS GIVING YOU MORE





{*Elevation 1 Stone to Grade*}



{*Elevation 3 Craftsman Stone Water Table*}

Atlantic Builders brings you spacious openness with a classic flair in The Whitman II. Experience a grand 2-story foyer with dramatic vistas of the formal living and dining room, as well as a stunning sight line all the way to the back of the family room. The dual sided staircase allows the family to access the upper floor from the foyer or the kitchen. The Executive kitchen features a large center island, an oversized breakfast area and large walk-in pantry. The private study and laundry room are just beyond the kitchen and make family organization simple to maintain. The upper level includes a magnificent Owner's Suite featuring dual walk-in closets and a sumptuous garden tub and walk-in shower. Three bedrooms and two baths complete the upper level which has a bonus room as well. The lower level can be finished to have a recreational room, den, media room, full bath and wet bar. Please note that the elevation may show optional features.



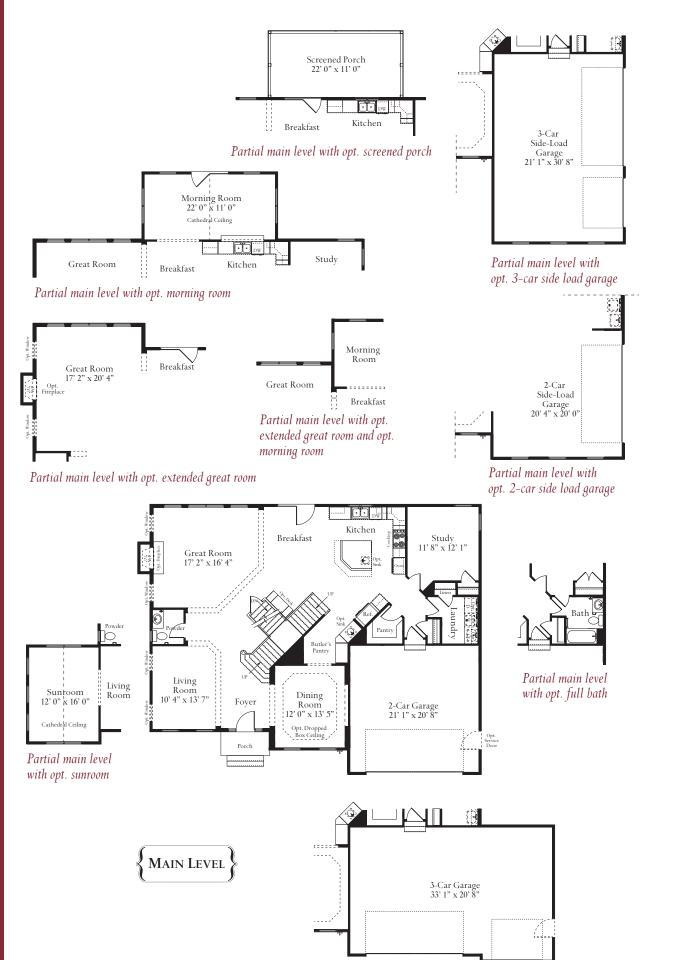
W W W . A T L A N T I C B U I L D E R S . C O M

Whitman II

{*Elevation 2 Stone Water Table*}

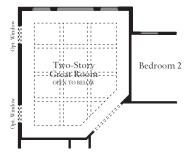
{*Elevation 3 Partial Stone Wrap Porch*}

The Whitman II

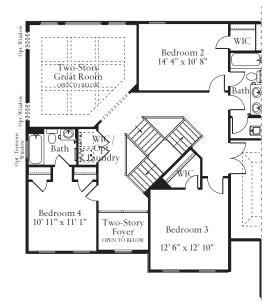


Partial main level with opt. 3-car front load garage

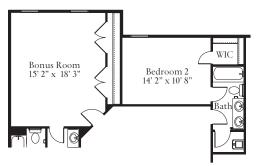
These renderings and floorplans are conceptual only. Actual details may vary. This insert is for illustrative purposes only. Atlantic Builders' continuing research and development program means specifications and plans are subject to change without notice. Standard features vary per community. Please consult Community Sales Manager for details.



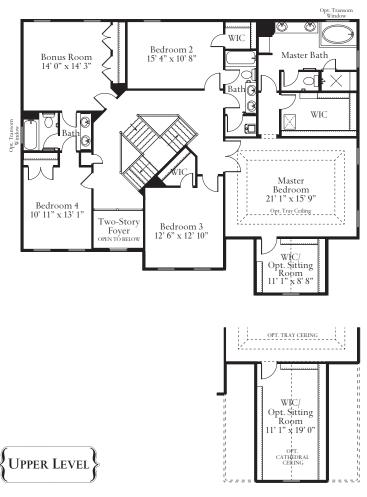
Partial alternate upper level with opt. two-story great room extension



Partial alternate upper level with opt. two-story great room



Partial upper level plan with great room extension



Partial upper level with opt. 3-car side load garage